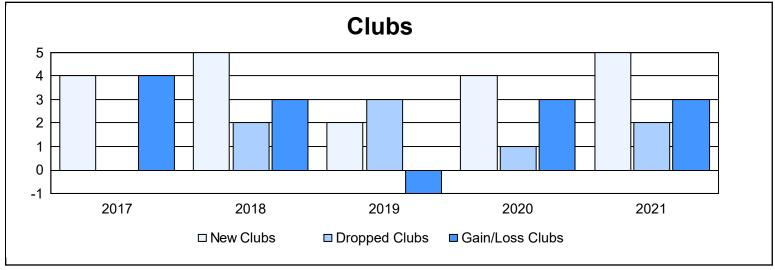
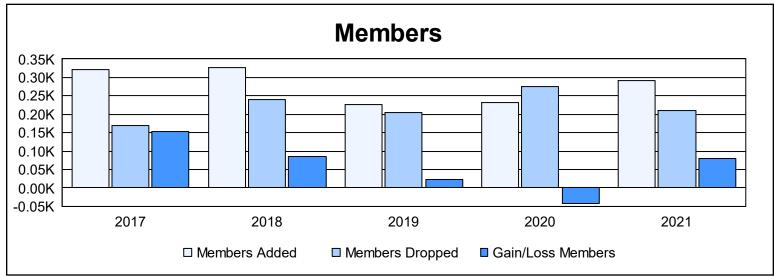
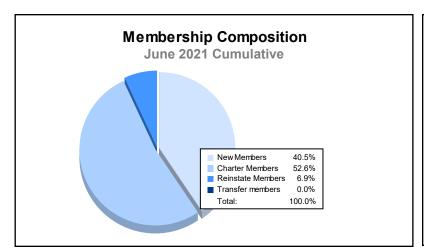
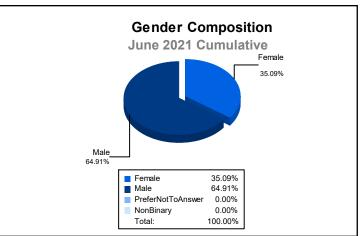
District 403 A1 As of June 2021 Cumulative

| Year | New Clubs | Dropped Clubs | Gain/ Loss Clubs | New Members | Charter Members | Reinstate Members | Transfer Members | Total Member Added | Total Members Dropped | Gain/ Loss Members |
|-----------|--------------|------------------|------------------------|----------------|--------------------|----------------------|---------------------|--------------------------|-----------------------------|--------------------------|
| 2016-2017 | 4 | 0 | 4 | 210 | 106 | 3 | 3 | 322 | 170 | 152 |
| 2017-2018 | 5 | 2 | 3 | 178 | 131 | 10 | 7 | 326 | 240 | 86 |
| 2018-2019 | 2 | 3 | -1 | 153 | 52 | 20 | 2 | 227 | 204 | 23 |
| 2019-2020 | 4 | 1 | 3 | 93 | 124 | 10 | 6 | 233 | 276 | -43 |
| 2020-2021 | 5 | 2 | 3 | 118 | 153 | 20 | 0 | 291 | 210 | 81 |
| Average | 4 | 2 | 2 | 150 | 113 | 13 | 4 | 280 | 220 | 60 |









MBR0065 Page 2 of 2 5/10/2022 2:55:04AM